

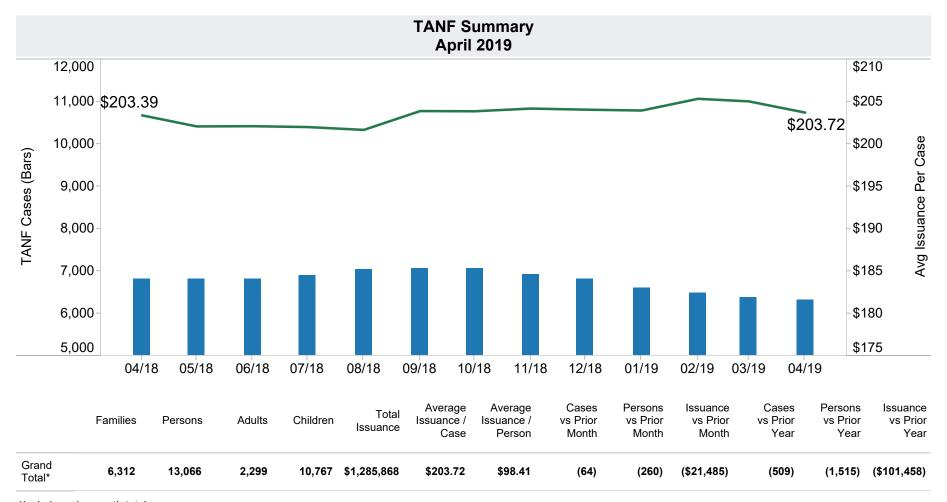
## DEPARTMENT OF ECONOMIC SECURITY

Your Partner For A Stronger Arizona

## Family Assistance Administration STATISTICAL BULLETIN April 2019

<a href="mailto://www.azdes.gov/appreports.aspx">http://www.azdes.gov/appreports.aspx</a>

For questions regarding this bulletin please contact (602) 542-0328 Alternative format available upon request.

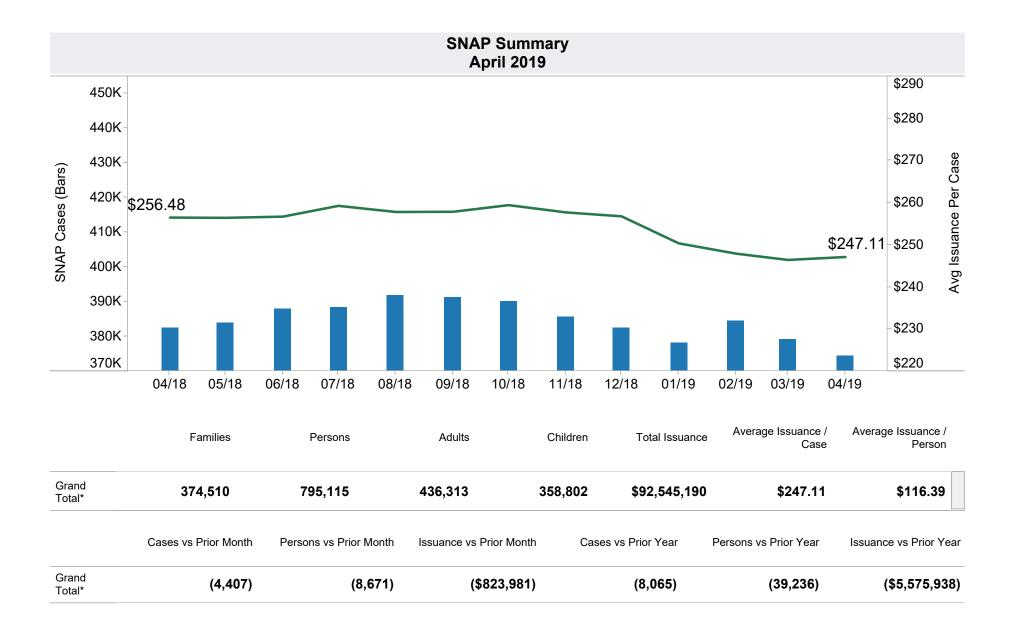


<sup>\*</sup>Includes prior month totals

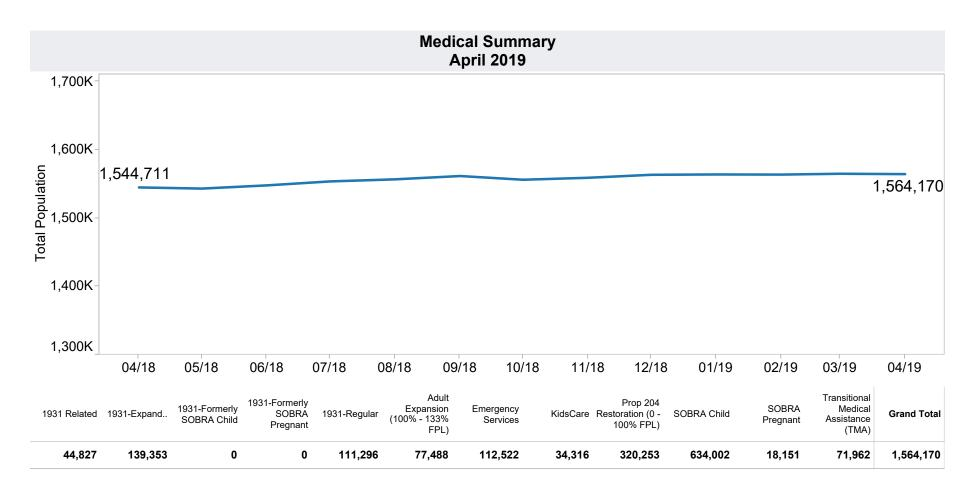
Excludes	Includes		
Grant Diversion totals of: 553	TANF Child Only: 3,357 Cases; 5,604 Children; \$674,810		
Cases; \$413,956	Unemployed Two Parent Program: 68 Cases; 273 Recipients; \$19,992		

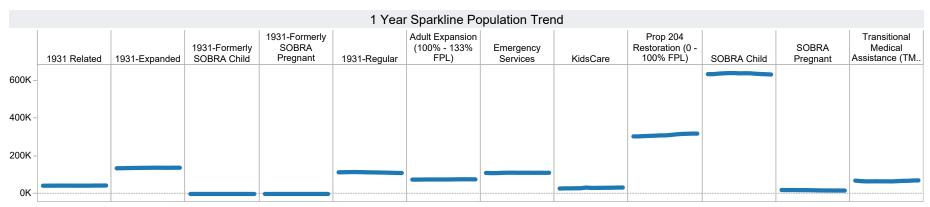
**Tribal**Tribal Data available EOM

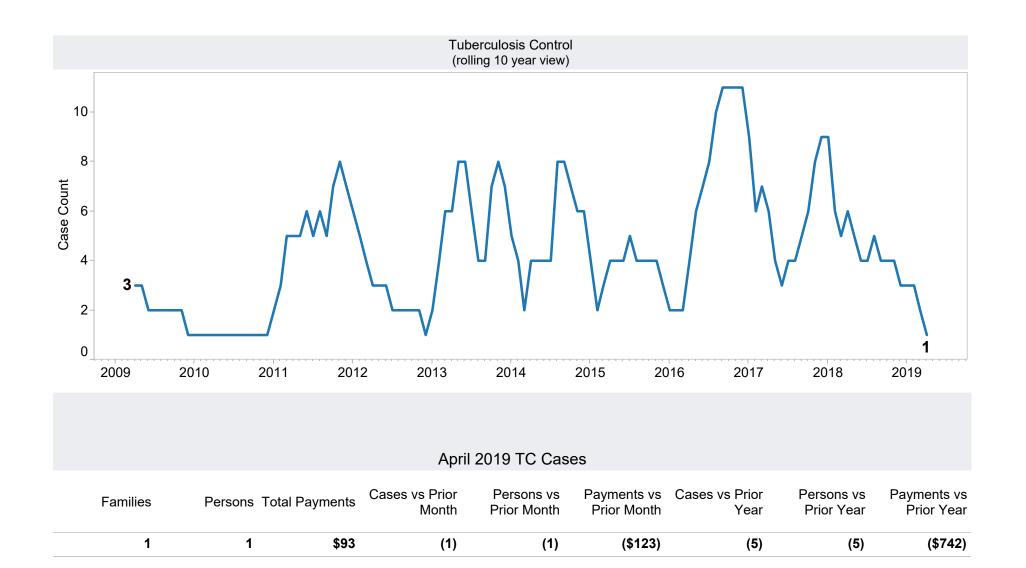
Tribe	Cases	Recipients	Payments
Hopi	57	116	\$12,598
Pascua Yaqui	101	335	\$31,923
Salt River	33	88	\$17,550
<b>Grand Total</b>	191	539	\$62,071

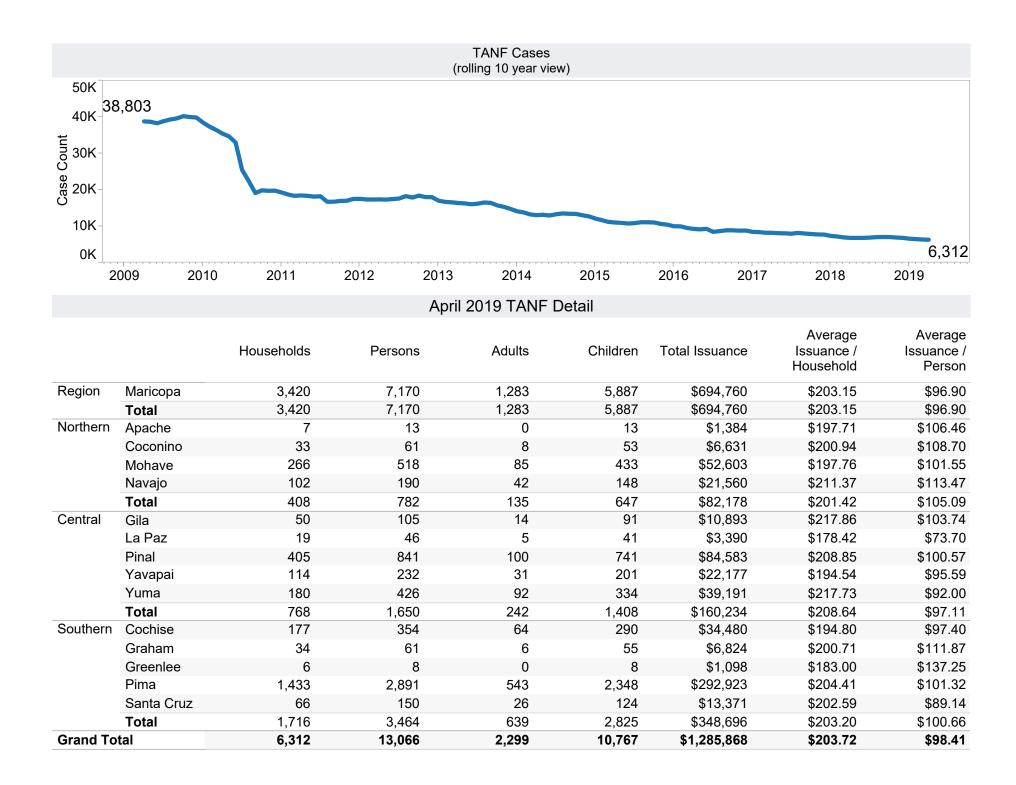


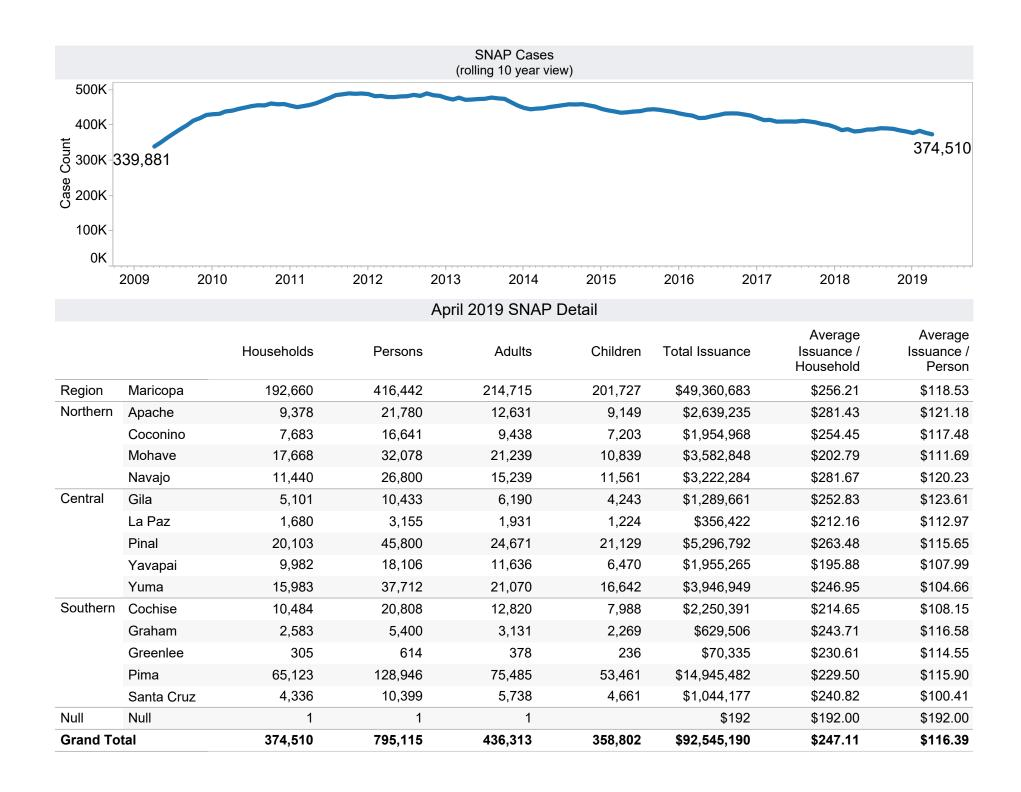
<sup>\*</sup>Includes prior month totals. (2/19 SNAP benefits paid out in 1/19 are included in 2/19 numbers.)











**TANF Cash Assistance Grant Diversions** 

Month	Households Received Diversion Payment	Households Received Cash Assistance Within 180 days <sup>(1)</sup>	% Households Received Cash Assistance Within 180 days <sup>(1)</sup>
Jul-2015	850	76	8.9%
Aug-2015	934	90	9.6%
Sep-2015	910	81	8.9%
Oct-2015	810	72	8.9%
Nov-2015	683	61	8.9%
Dec-2015	687	59	8.6%
Jan-2016	601	53	8.8%
Feb-2016	521	75	14.4%
Mar-2016	563	64	11.4%
Apr-2016	729	79	10.8%
May-2016	713	71	10.0%
Jun-2016	889	67	7.5%
Jul-2016	891	61	6.8%
Aug-2016	981	79	8.1%
Sep-2016	880	69	7.8%
Oct-2016	803	71	8.8%
Nov-2016	693	78	11.3%
Dec-2016	752	57	7.6%
Jan-2017	621	61	9.8%
Feb-2017	517	43	8.3%
Mar-2017	581	50	8.6%
Apr-2017	661	57	8.6%
May-2017	749	81	10.8%
Jun-2017	762	69	9.1%
Jul-2017	803	55	6.8%
Aug-2017	901	48	5.3%
Sep-2017	797	52	6.5%
Oct-2017	726	47	6.5%
Nov-2017	648	35	5.4%
Dec-2017	721	51	7.1%
Jan-2018	526	54	10.3%
Feb-2018	469	40	8.5%
Mar-2018	463	37	8.0%
Apr-2018	579	61	10.5%
May-2018	579	40	6.9%
Jun-2018	655	53	8.1%
Jul-2018	674	47	7.0%
Aug-2018	773	47	6.1%
Sep-2018	678	36	5.3%
Oct-2018	618	37	6.0%
Nov-2018	617		
Dec-2018	554		
Jan-2019	485		
Feb-2019	374		
Mar-2019	392		
Apr-2019	553		

Note:

<sup>1.</sup> Updates are provided based on a 180-day lag