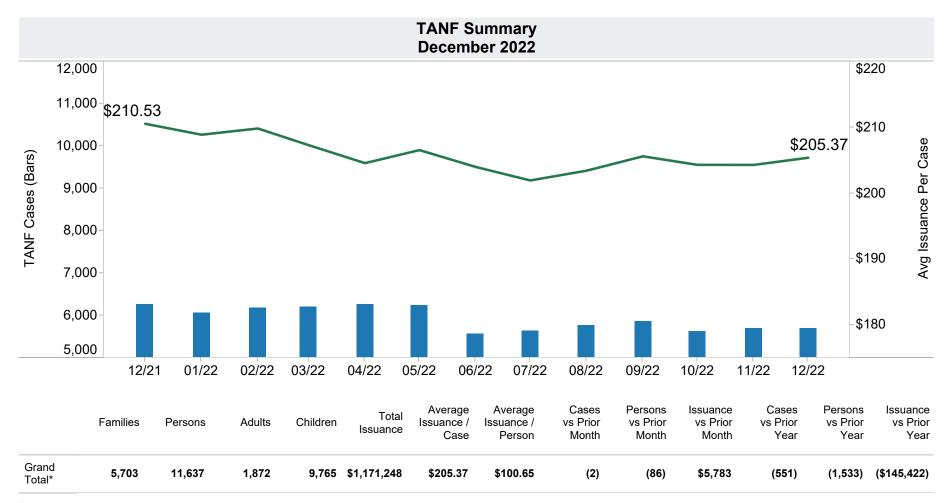


Your Partner For A Stronger Arizona

## Family Assistance Administration STATISTICAL BULLETIN December 2022

 $\leq$ https://des.az.gov/reports $\geq$ 

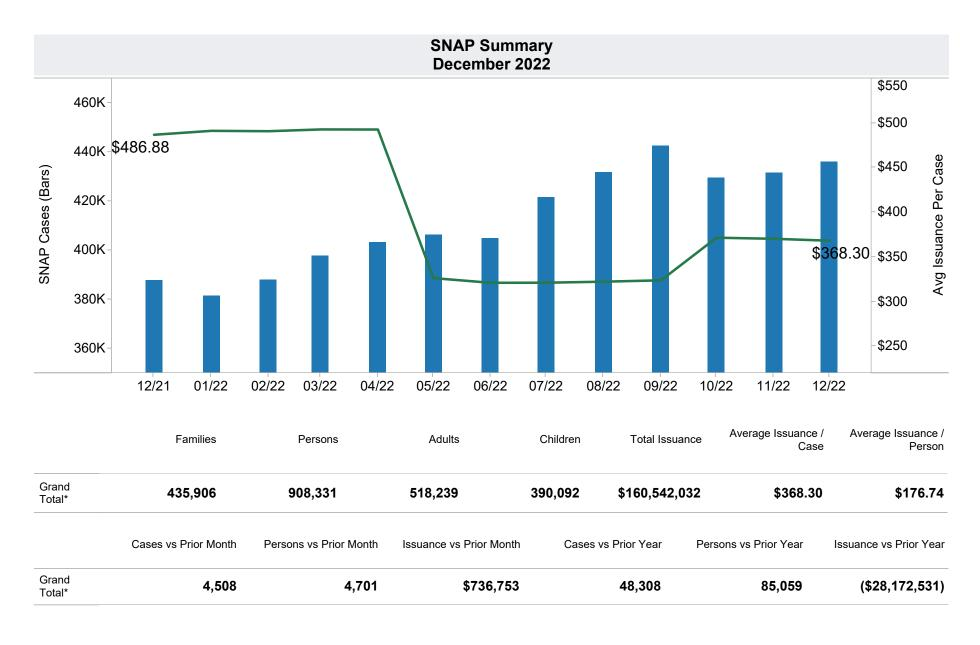


<sup>\*</sup>Includes prior month totals

Excludes	Includes			
Creat Diversion totals of 260	TANF Child Only: 3,652 Cases; 6,020 Children; \$724,377			
Grant Diversion totals of: 260 Cases; \$202,767	Unemployed Two Parent Program: 77 Cases; 341 Recipients; \$26,309			

## Tribal

Tribe	Cases	Recipients	Payments	
Норі	36	77	\$8,484	
Pascua Yaqui	80	246	\$26,846	
Salt River	19	70	\$6,509	
Grand Total	135	393	\$41,839	

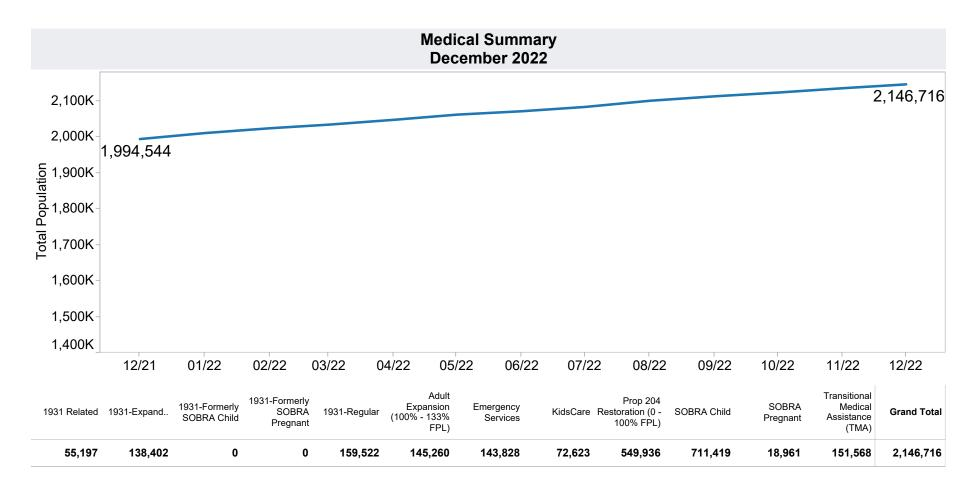


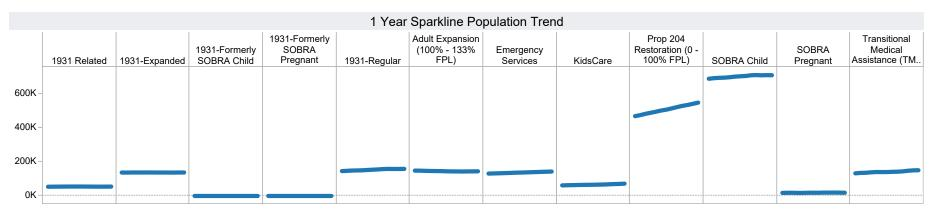
<sup>\*</sup>Includes prior month totals. (2/19 SNAP benefits paid out in 1/19 are included in 2/19 numbers.)

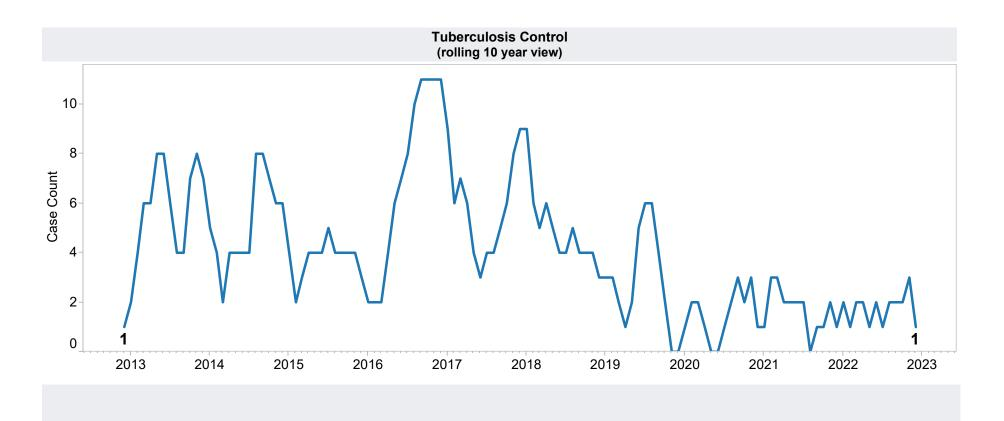
FF Coronavirus Response Act - H.R. 6201 adjustments:

<sup>-</sup> Includes: SNAP Households received a minimum EA benefit of \$95 beginning in April 2021 and ending April 2022. The increase in average issuance per case in May 2021 is due in part to EA benefits issued in May for the month of April. The decrease in Total Issuance and Average Issuance per Case in May 2022 is due to emergency allotment benefits ending in April 2022. The increase in Total Issuance and Average Issuance per Case in October 2022 is due to Cost-of-Living Adjustment.

<sup>-</sup> Excludes: P-EBT (Pandemic School Meals Replacement and Child Care Replacement) Program benefits are not SNAP benefits and are excluded. \$46,069,966 issued, 117,822 families, and 117,822 children for this month. P-EBT families also receiving SNAP are included in families, persons, and children, but benefits issued are excluded.

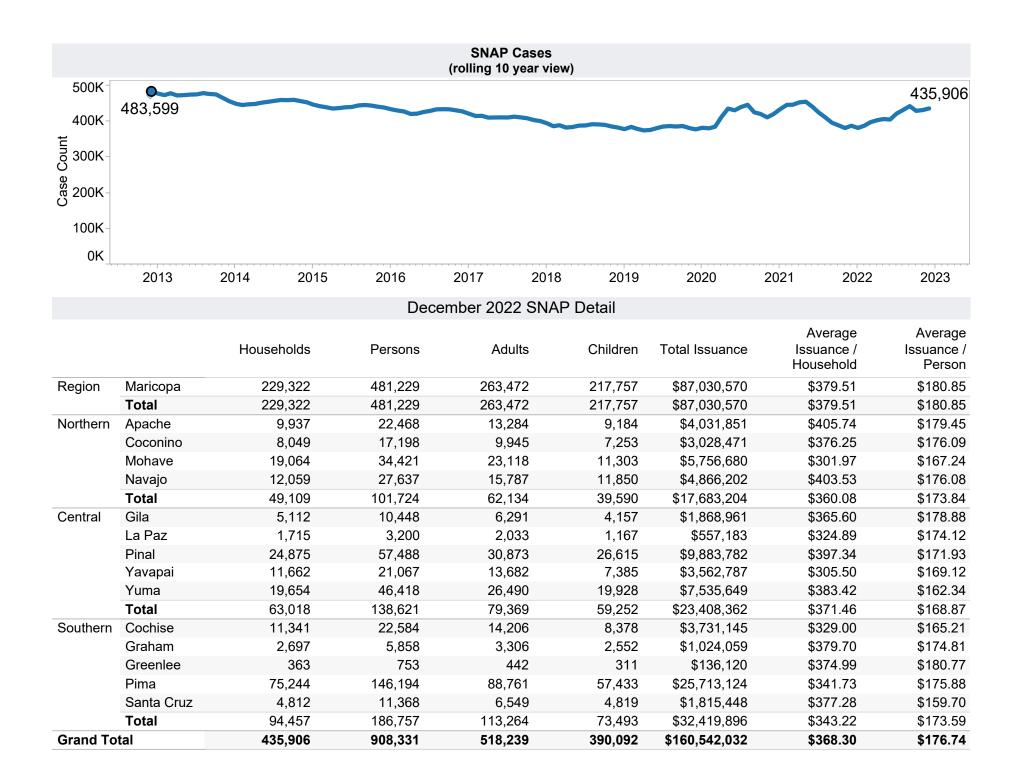


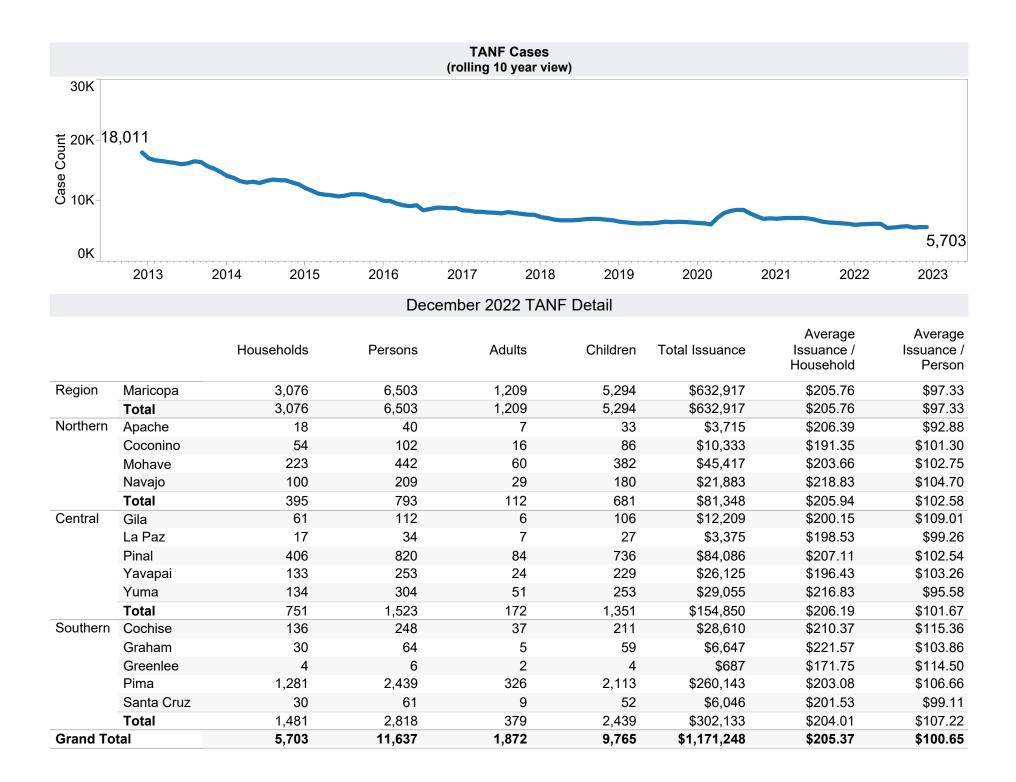




Decem	har	2022	TC	Cacac
Decem	per	ZUZZ		Cases

Families	Persons	Total Payments	Cases vs Prior Month	Persons vs Prior Month	Payments vs Prior Month	Cases vs Prior Year	Persons vs Prior Year	Payments vs Prior Year
1	1	\$173	(2)	(2)	(\$353)	0	0	\$65





**TANF Cash Assistance Grant Diversions** 

	TANF Cash Assistance Grant Diversions  Households % Households						
	Households Received	Received Cash Assistance	Received Cash Assistance				
Month	<b>Diversion Payment</b>	Within 180 days (1)	Within 180 days (1)				
Jul-2016	891	61	6.8%				
Aug-2016	981	79	8.1%				
Sep-2016	880	69	7.8%				
Oct-2016 Nov-2016	803 693	71 78	8.8% 11.3%				
Dec-2016	752	57	7.6%				
Jan-2017	621	61	9.8%				
Feb-2017	517	43	8.3%				
Mar-2017	581	50	8.6%				
Apr-2017	661	57	8.6%				
May-2017	749	81	10.8%				
Jun-2017	762	69	9.1%				
Jul-2017	803	55	6.8%				
Aug-2017	901	48	5.3%				
Sep-2017	797	52	6.5%				
Oct-2017	726	47	6.5%				
Nov-2017	648	35	5.4%				
Dec-2017	721	51	7.1%				
Jan-2018 Feb-2018	526	54 40	10.3%				
Mar-2018	469 463	37	8.5% 8.0%				
Mar-2018 Apr-2018	579	61	10.5%				
May-2018	579	40	6.9%				
Jun-2018	655	53	8.1%				
Jul-2018	674	47	7.0%				
Jul-2018 Aug-2018	773	47	7.0% 6.1%				
Sep-2018	678	36	5.3%				
Oct-2018	618	37	6.0%				
Nov-2018	617	43	7.0%				
Dec-2018	554	56	10.1%				
Jan-2019	485	32	6.6%				
Feb-2019	374	26	7.0%				
Mar-2019	392	32	8.2%				
Apr-2019	553	47	8.5%				
May-2019	610	46	7.5%				
Jun-2019	645	47	7.3%				
Jul-2019	656	40	6.1%				
Aug-2019	710	46	6.5%				
Sep-2019	602	32	5.3%				
Oct-2019	624	41	6.6%				
Nov-2019	535	33	6.2%				
Dec-2019	558 495	42	7.5% 8.7%				
Jan-2020 Feb-2020	454	33	7.3%				
Mar-2020	358	24	6.7%				
Apr-2020	565	33	5.8%				
May-2020	386	25	6.5%				
Jun-2020	197	18	9.1%				
Jul-2020	166	15	9.0%				
Aug-2020	250	22	8.8%				
Sep-2020	294	24	8.2%				
Oct-2020	387	22	5.7%				
Nov-2020	384	27	7.0%				
Dec-2020	360	19	5.3%				
Jan-2021	259	18	6.9%				
Feb-2021	228	8	3.5%				
Mar-2021	166	13	7.8%				
Apr-2021	146	4	2.7%				
May-2021	175	9	5.1%				
Jun-2021	196 199	10 13	5.1%				
Jul-2021 Aug-2021	199 197	13 15	6.5% 7.6%				
Aug-2021 Sep-2021	229	18	7.6% 7.9%				
Oct-2021	233	17	7.3%				
Nov-2021	190	14	7.4%				
Dec-2021	294	22	7.5%				
Jan-2022	213	16	7.5%				
Feb-2022	242	26	10.7%				
Mar-2022	173	15	8.7%				
Apr-2022	194	13	6.7%				
May-2022	239	14	5.9%				
Jun-2022	218	8	3.7%				
Jul-2022	227						
Aug-2022	292						
Sep-2022	311						
Oct-2022 Nov-2022	229 239						
Dec-2022	260						
Dec 2022	200						

Note:
1. Updates are provided based on a 180-day lag