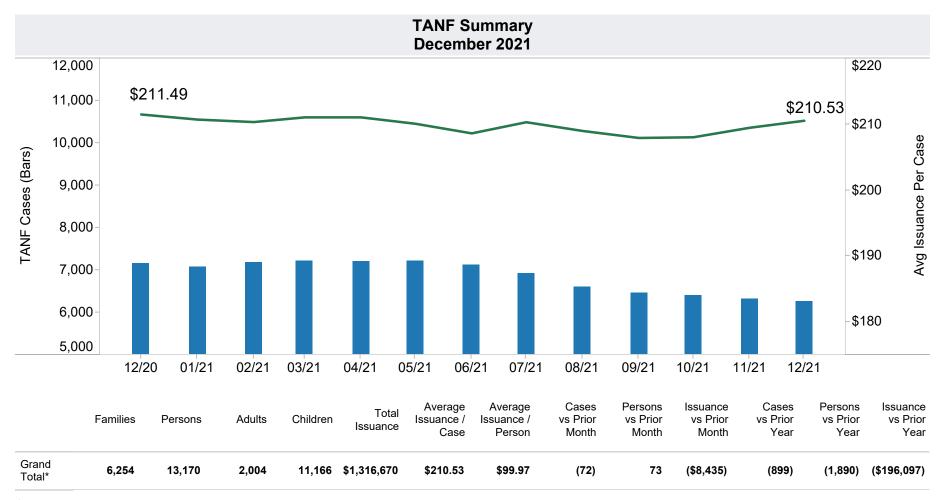


Your Partner For A Stronger Arizona

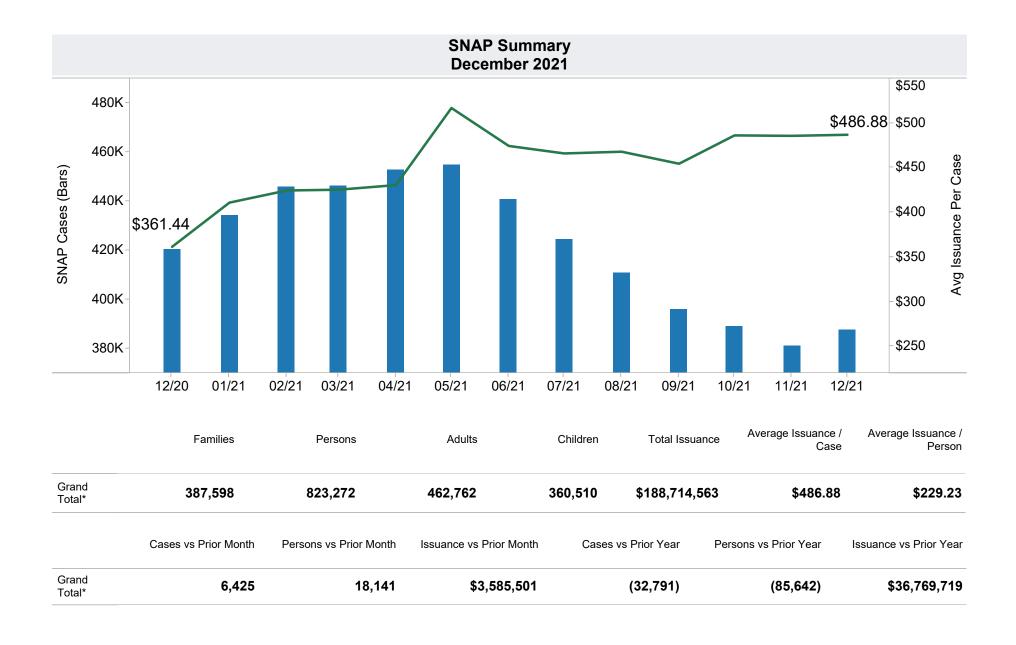
## Family Assistance Administration STATISTICAL BULLETIN December 2021

 $\underline{<} \underline{http://www.azdes.gov/appreports.aspx} >$ 



<sup>\*</sup>Includes prior month totals

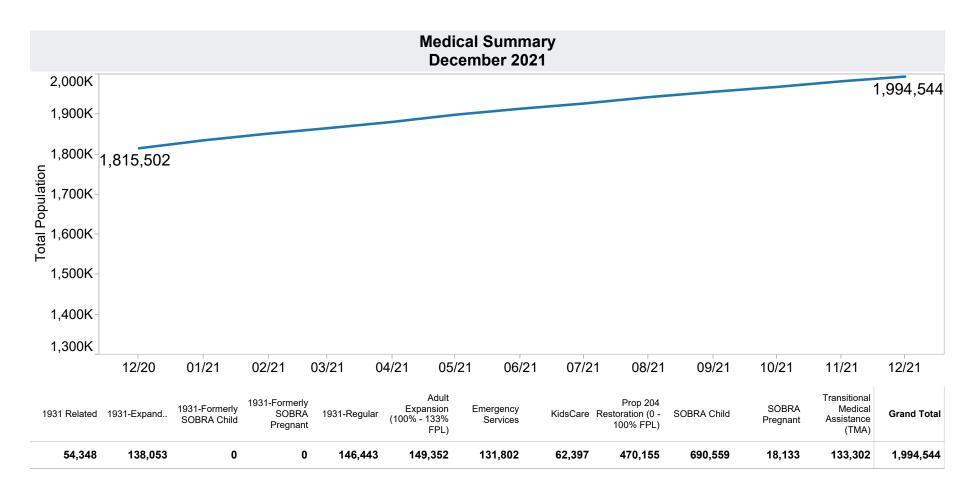
Excludes	Includes	Tribai				
	includes	Tribe	Cases	Recipients	Payments	
	TANF Child Only: 3,842 Cases; 6,550 Children; \$776,051	Hopi	36	86	\$8,293	
Grant Diversion totals of: 294	Unemployed Two Parent Program: 303 Cases; 1,232 Recipients; \$90,903	Pascua Yaqui	82	250	\$27,591	
Cases; \$231,274		Salt River	20	59	\$5,244	
		Grand Total	138	395	\$41,128	

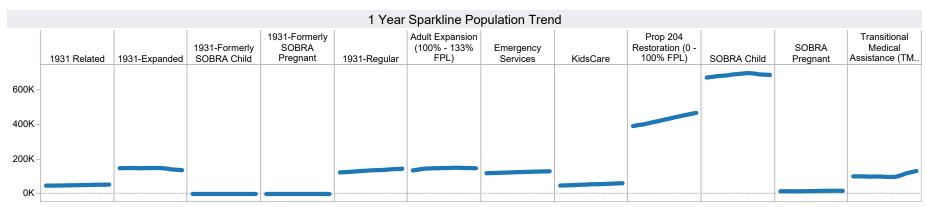


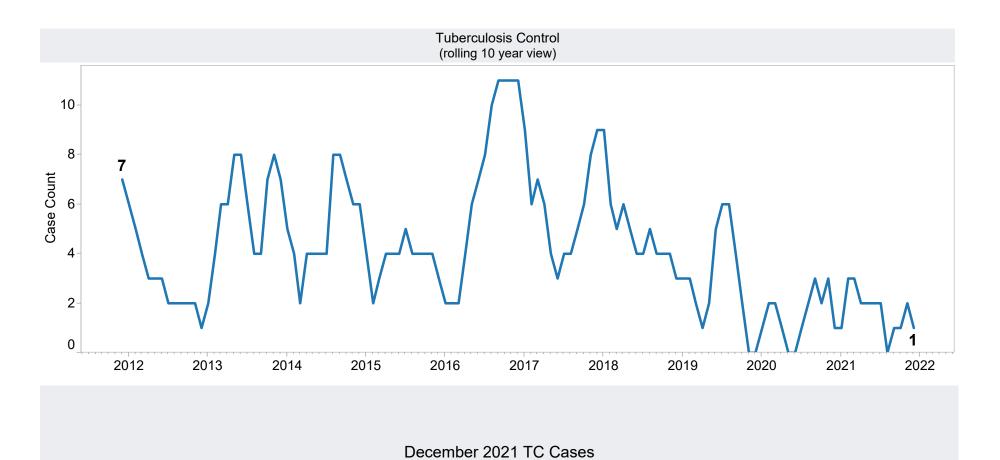
<sup>\*</sup>Includes prior month totals. (2/19 SNAP benefits paid out in 1/19 are included in 2/19 numbers.) FF Coronavirus Response Act - H.R. 6201 adjustments:

<sup>-</sup> Includes: Emergency Allotments to bring households up to the maximum benefit totaled \$66,461,236 issued, 332,468 families, and 701,575 persons. SNAP Households received a minimum EA benefit of \$95 beginning in April 2021. The increase in average issuance per case in May 2021 is due in part to EA benefits issued in May for the month of April.

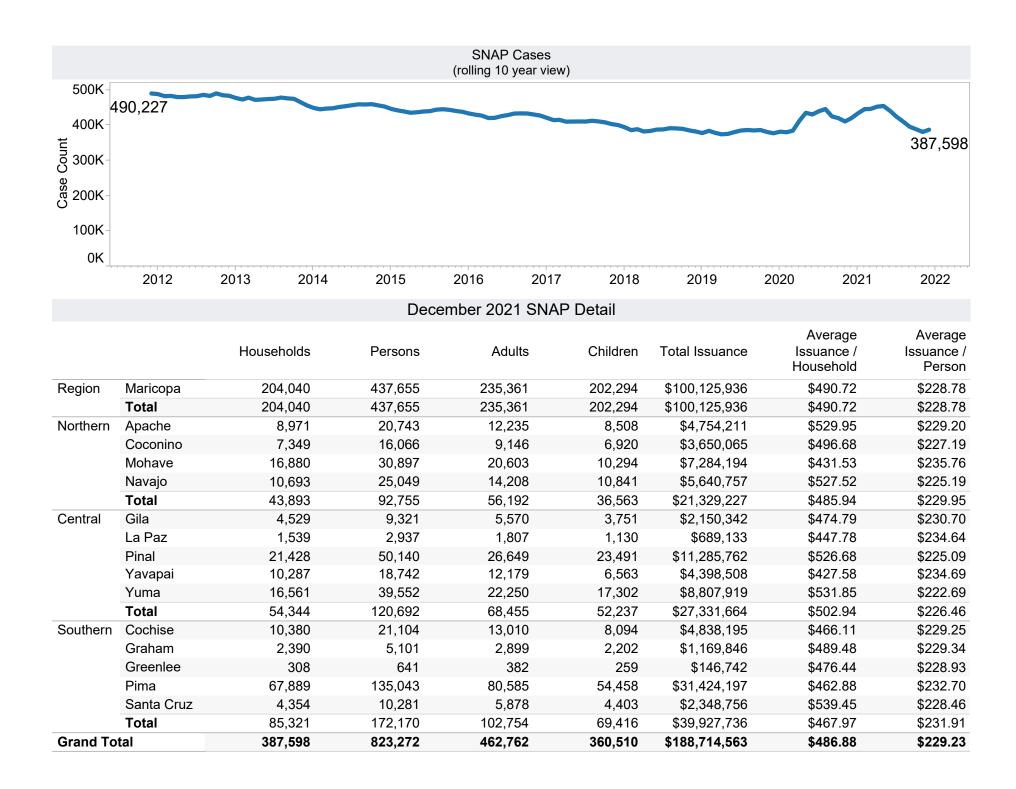
<sup>-</sup> Excludes: P-EBT (Pandemic School Meals Replacement and Child Care Replacement) Program benefits are not SNAP benefits and are excluded. \$124,442 issued, 177 families, and 197 children. P-EBT families also receiving SNAP are included in families, persons, and children, but benefits issued are excluded.

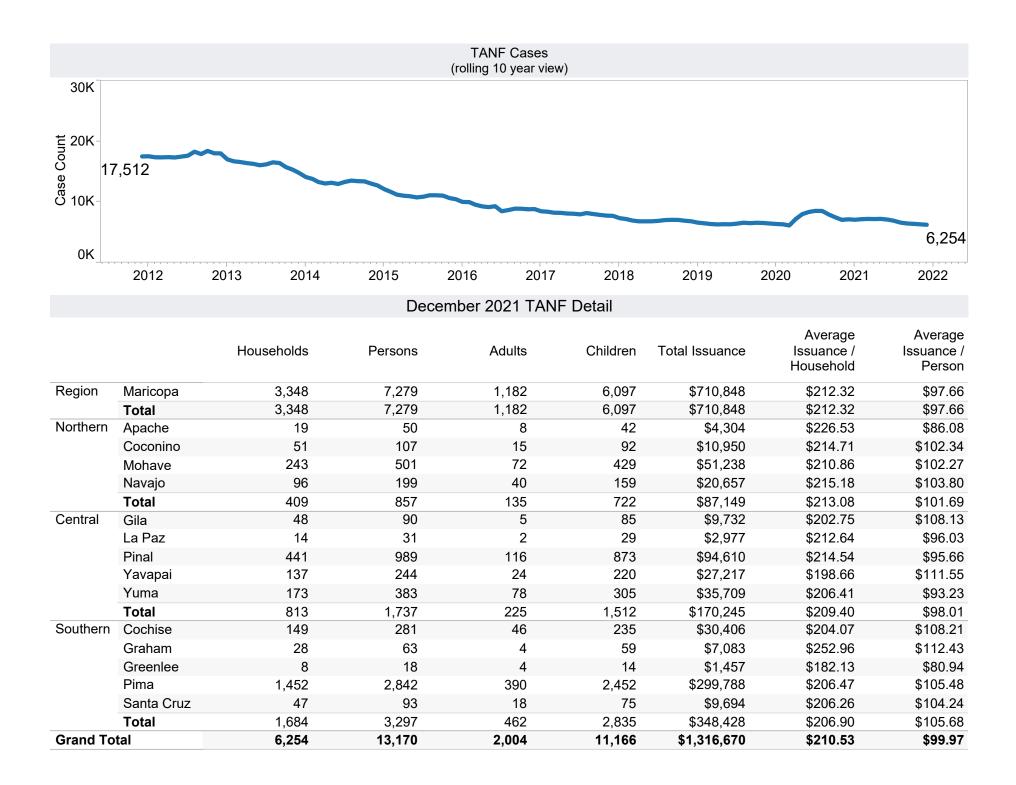






	Families	Persons	Total Payments	Cases vs Prior Month	Persons vs Prior Month	Payments vs Prior Month	Cases vs Prior Year	Persons vs Prior Year	Payments vs Prior Year
-	1	1	\$108	(1)	(1)	(\$82)	0	0	(\$65)





**TANF Cash Assistance Grant Diversions** 

	Households Received	Households Received Cash Assistance	% Households Received Cash Assistance
Month	Diversion Payment	Within 180 days (1)	Within 180 days (1)
Jul-2016	891	61	6.8%
Aug-2016	981	79	8.1%
Sep-2016	880	69	7.8%
Oct-2016 Nov-2016	803 693	71 78	8.8% 11.3%
Dec-2016	752	57	7.6%
Jan-2017	621	61	9.8%
Feb-2017	517	43	8.3%
Mar-2017	581	50	8.6%
Apr-2017	661	57	8.6%
May-2017	749	81	10.8%
Jun-2017	762	69	9.1%
Jul-2017	803	55	6.8%
Aug-2017	901	48	5.3%
Sep-2017	797	52	6.5%
Oct-2017	726	47	6.5%
Nov-2017	648	35	5.4%
Dec-2017	721	51	7.1%
Jan-2018	526	54	10.3%
Feb-2018	469	40	8.5%
Mar-2018 Apr-2018	463 579	37 61	8.0% 10.5%
Apr-2018 May-2018	579 579	40	6.9%
Jun-2018	655	53	8.1%
Jul-2018	674	47	7.0%
Aug-2018 Sep-2018	773 678	47 36	6.1% 5.3%
Oct-2018	618	37	6.0%
Nov-2018	617	43	7.0%
Dec-2018	554	56	10.1%
Jan-2019	485	32	6.6%
Feb-2019	374	26	7.0%
Mar-2019	392	32	8.2%
Apr-2019	553	47	8.5%
May-2019	610	46	7.5%
Jun-2019	645	47	7.3%
Jul-2019	656	40	6.1%
Aug-2019	710	46	6.5%
Sep-2019	602	32	5.3%
Oct-2019	624	41	6.6%
Nov-2019	535	33	6.2%
Dec-2019	558	42	7.5%
Jan-2020	495 454	43	8.7%
Feb-2020 Mar-2020	454 358	33 24	7.3% 6.7%
Apr-2020	358 565	33	6.7% 5.8%
May-2020	386	25	6.5%
Jun-2020	197	18	9.1%
Jul-2020	166 250	15 22	9.0% 8.8%
Aug-2020 Sep-2020	250 294	24	8.2%
Oct-2020	387	22	5.7%
Nov-2020	384	27	7.0%
Dec-2020	360	19	5.3%
Jan-2021	259	18	6.9%
Feb-2021	228	8	3.5%
Mar-2021	166	13	7.8%
Apr-2021	146	4	2.7%
May-2021	175	9	5.1%
Jun-2021	196	10	5.1%
Jul-2021	199		
Aug-2021	197		
Sep-2021	229 233		
Oct-2021 Nov-2021	190		
Dec-2021	294		
1700-2021	277		

Note:

<sup>1.</sup> Updates are provided based on a 180-day lag